

HRL-1000-1 HEATLESS DESICCANT AIR DRYER **GENERAL ARRANGEMENT**

SHEET: 1 OF 2

DRAWING NO. AT20-505

TOLERANCES UNLESS OTHERWISE SPECIFIED:

FRACTIONS =± 1/4 "

ANGLES $=\pm$ 3° INCHES = \pm 1/2 "

FINISH = 250

REV. ECO.

C

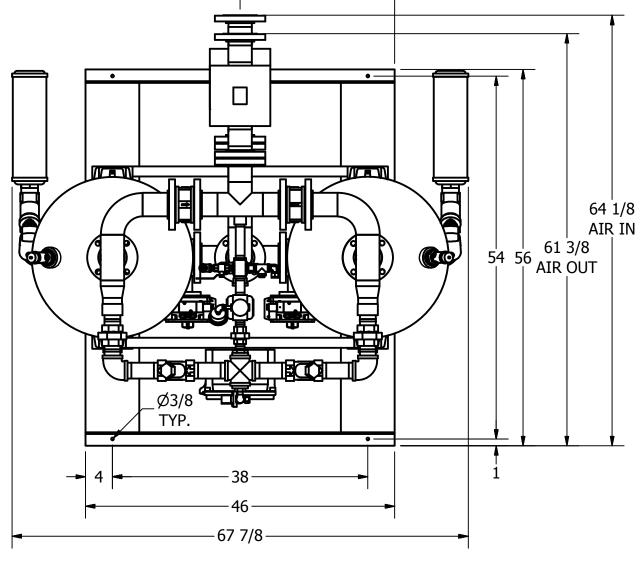
1203

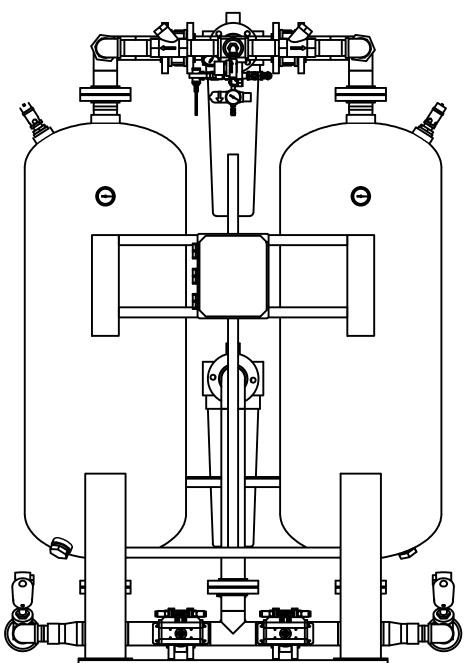
THE SPECIFICATIONS AND DRAWINGS DISCLOSED HEREIN ARE THE SOLE PROPERTY OF ALTEC AIR, AND SHALL NOT BE COPIED OR USED AS THE BASIS FOR SALE OR MANUFACTURE WITHOUT EXPRESS WRITTEN PERMISSION.

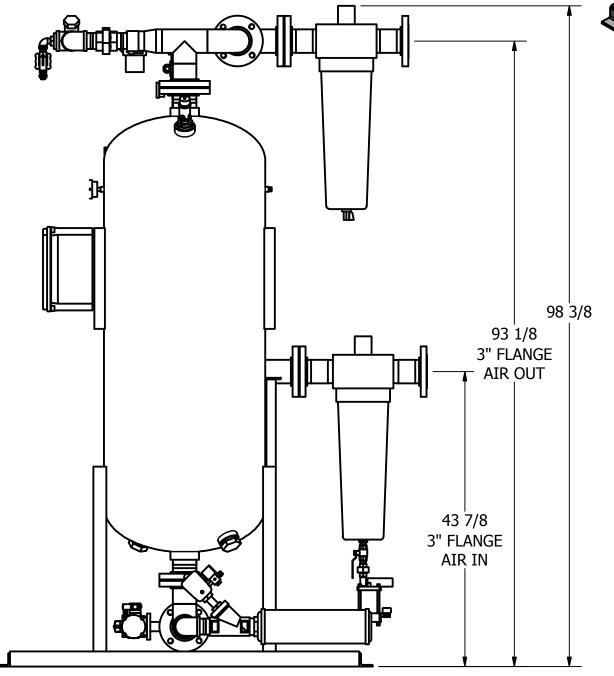
REVISION LOG DESCRIPTION DATE APPROVED PRODUCTION UPDATES 11/18/2021

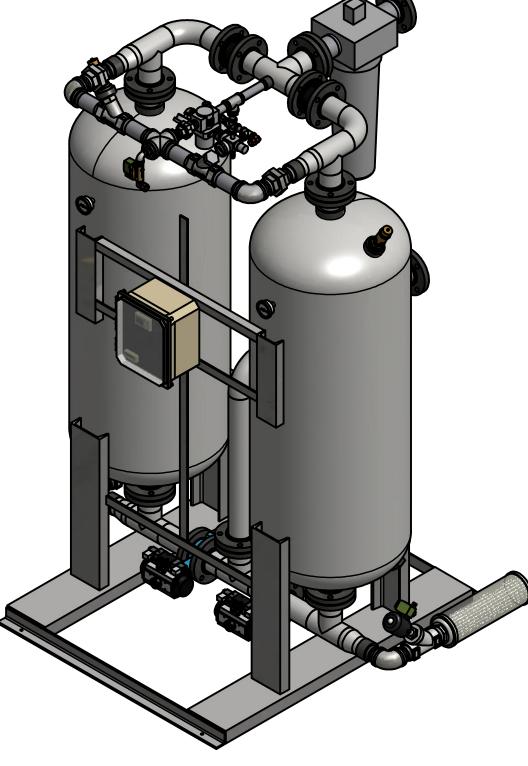
WS

DRAWN: MR DATE: 2/6/2015 SCALE: N/A CHECKED: DATE:









PRELIMINARY



DATE:

CHECKED:

HRL-1000-1 HEATLESS DESICCANT AIR DRYER GENERAL ARRANGEMENT

DRAWING NO. AT20-505

SCALE: N/A

SHEET: 2 OF 2

TOLERANCES UNLESS OTHERWISE SPECIFIED:

FRACTIONS =± 1/4 "

ANGLES = \pm 3° INCHES = \pm 1/2 "

FINISH = 250

THE SPECIFICATIONS AND DRAWINGS DISCLOSED HEREIN ARE THE SOLE PROPERTY OF ALTEC AIR, AND SHALL NOT BE COPIED OR USED AS THE BASIS FOR SALE OR MANUFACTURE WITHOUT EXPRESS WRITTEN PERMISSION.

		REVISION LOG		
EV.	ECO.	DESCRIPTION	DATE	APPROVED
С	1203	PRODUCTION UPDATES	11/18/2021	WS

PARTS LIST					
ITEM	QTY	DESCRIPTION			
1	2	CHECK VALVE, PURGE			
2	1	PRESSURE REGULATOR, PURGE			
3	1	PRESSURE GAUGE, PURGE			
4	2	CHECK VALVE, OUTLET			
5	1	PARTICULATE AFTER FILTER			
6	2	RELIEF VALVE, TANK			
7	1	DEW POINT MONITOR (OPTIONAL)			
8	1	SOLENOID, REPRESS			
9	1	MOISTURE INDICATOR			
10	1	PRESSURE REGULATOR, CONTROL			
11	1	PRESSURE GAUGE, CONTROL			
12	2	PRESSURE GAUGE, TANK			
13	2	BUTTERFLY VALVE, INLET			
14	1	COALESCER PRE-FILTER			
15	1	ZERO LOSS DRAIN			
16	2	ANGLE BODY VALVE, EXHAUST			
17	2	MUFFLER, EXHAUST			
18	1,100 LBS	DESICCANT			

